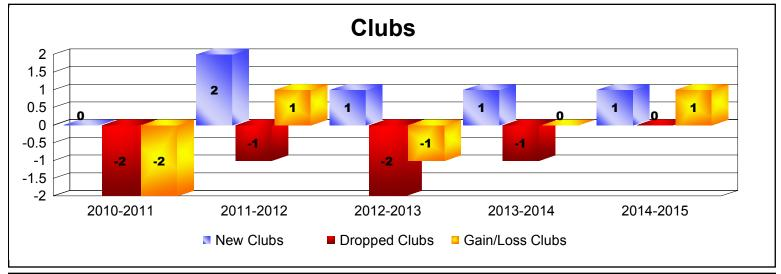
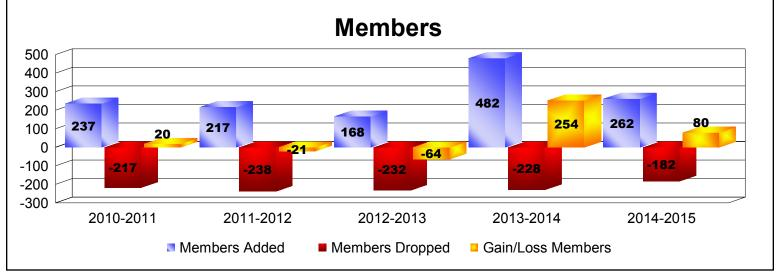
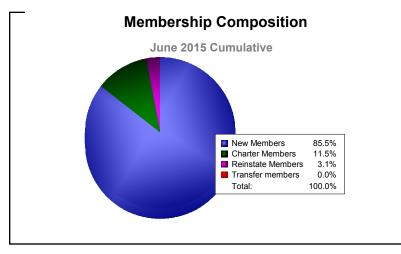
District 333 D

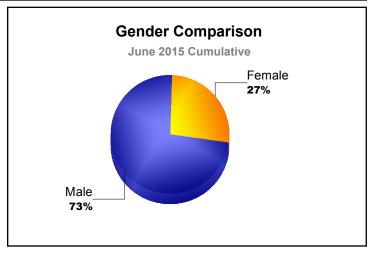
As of June 2015 Cumulative

Year	New Clubs	Dropped Clubs	Gain/ Loss Clubs	New Members	Charter Members	Reinstate Members	Transfer Members	Total Member Added	Total Members Dropped	Gain/ Loss Members
2010-2011	0	-2	-2	232	0	3	2	237	-217	20
2011-2012	2	-1	1	161	55	1	0	217	-238	-21
2012-2013	1	-2	-1	125	32	3	8	168	-232	-64
2013-2014	1	-1	0	453	22	5	2	482	-228	254
2014-2015	1	0	1	224	30	8	0	262	-182	80
Average	1	-1	0	239	28	4	2	273	-219	54









MBR0065 Page 1 of 1 7/23/2015 9:10:32AM